



Are Demographics Disinflationary?

February 2021 Time to read: 7 minutes

Are aging populations disinflationary? Lots of people seem to think yes, but we're less convinced. Even if they do, we think the effect is the slow grind of a tectonic plate. Over a realistic investment timeframe, we think other effects will dominate: monetary and fiscal policy most of all.

For institutional investor, qualified investor and investment professional use only. Not for retail public distribution.

Authors



Henry Neville Analyst, Man Group



Ben Funnell Portfolio Manager, Man Group



Teun Draaisma Portfolio Manager, Man Group

Introduction

Does population and/or labour force growth drive inflation? In our reading, we find a broad chorus of support for the notion that demographics influence inflation dynamics, but we are not convinced that it should dominate the debate. Instead, we believe other drivers carry more importance, and policy in particular.

In what follows, we detail three devil's advocations against the demographics-isdisinflation argument.

1. Demographics Is a Matter of Decades; Inflation Is a Matter of Years

A price is the clearing mechanism for human want. So more people = more wants = prices moving more (and upward assuming there is some frictional cost to onboarding new workers). If you take this view, then the lesson of Figure 1 looks very obvious: no significant inflation for a long time.

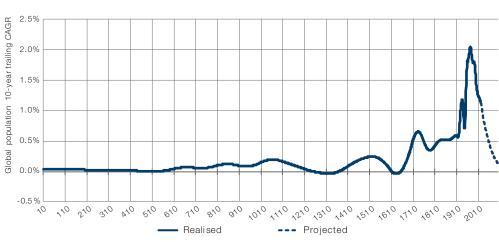


Figure 1. Global Population Growth From Anno Domini to 2100

Source: Data prior to 1900 taken from The History Database of the Global Environment ('HYDE') and post 1900 from the United Nations.

But historically, over the course of an economic cycle (assume five years), there has been almost no relationship between population growth and inflation. In Figure 2, we illustrate this for the UK.

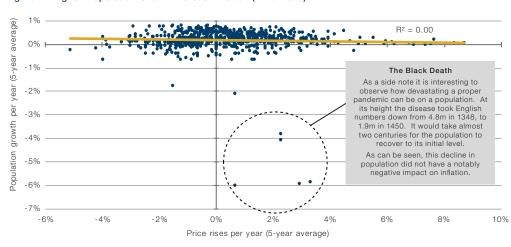


Figure 2. English Population Growth Versus Inflation (1219-2016)

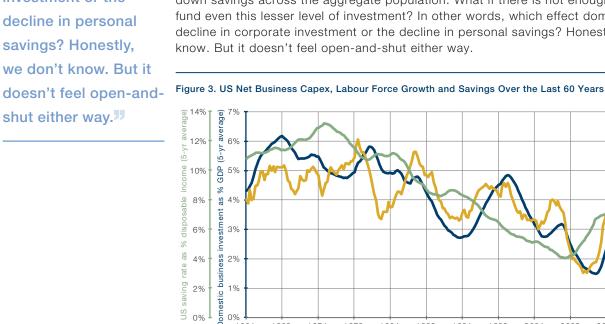
Source: Bank of England's Millennium of Macroeconomic Data resource; as of 31 December 2020.

Historically, over the course of an economic cycle (assume five years), there has been almost no relationship between population growth and inflation." We think that demographic trends assert themselves over time periods which are too long for investors to practically profit from. Per Figure 1, the UN projects the global population growth rate will fall 100 basis points over the next 80 years. And maybe that means we don't see any acceleration in inflation on average over that period. But an average unchanged at the current rate of global inflation (2.2%) could still equate to 10 years of 10% inflation, followed by 70 years of 1.1%. In that eventuality, the short-term investment implications of relying on the long-term demographics would be painful.

2. The Link Between Labour Force Growth and Inflation Is Messy at Best

Others who make the demographics-is-deflation argument say that it's not about total population, but rather the dependency ratio (or the sum of the population under the age of 15 or over 64, as a percent of the population between those ages). Globally, this peaked at just under 76% in 1967, then fell consistently to a trough 52% in 2014. The UN projects a similarly consistent rise to 67% by the end of the century.¹

The logic behind the relationship is as follows: as the pool of available workers grows, firms have to invest more to build the office space, factories, machinery, etc, that is required to put them to gainful employment. As this process reverses, less investment is required, meaning that the economy can run with spare capacity, taking the heat out of any inflationary pressure. We think the relationship is unlikely to be this simple. While working-age citizens may drive an economy's investment, they also drive its savings. Figure 3 shows that corporate capex has declined with labour force growth. Fair enough. But it also suggests that this same shrinking labour force has driven down savings across the aggregate population. What if there is not enough savings to fund even this lesser level of investment? In other words, which effect dominates: the decline in corporate investment or the decline in personal savings? Honestly, we don't



1974

1964

1969

Source: Man Solutions: as of 31 December 2020

1984

1979

We would also point out that, even if slowing labour force growth does mean disinflationary pressure, it is not certain that the former will happen. The heuristic that a worker is aged between 16-65 is arbitrary and working lives could be elongated.

1989

1994

1999

2004

Figure 4 shows the UN's base case for the US dependency ratio, alongside the pathway if the effective retirement age moved to 70 or 75 in a linear fashion, over the next eight decades. In the latter scenario, the dependency ratio actually falls. This trend has, in fact, already begun. The official US retirement age is rising, slated for 67 by 2023.² Plus the delayed retirement bonus means that a worker can increase payouts by 8% for every extra year worked up to 70. When Otto von Bismarck implemented the

1. Unless otherwise stated all population figures in this section are taken from the UN population database. 2. Bureau of Labour Statistics.

" Which effect dominates: the decline in corporate investment or the decline in personal

2009

2014

4%

3%

2%

1%

0%

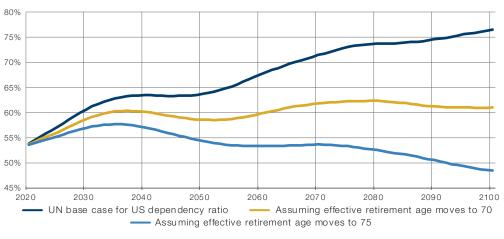
-1%

-2%

2019

world's first universal pension system in 1889, he set the retirement age at 70, when average life expectancy was 72. Today US life expectancy is just under 79, and in an economy which is far less oriented around physically strenuous manual labour, it does feel like the retirement ceiling is ripe for rising.





Source: United Nations: as of 31 December 2020.

3. Population Forecasts Are Not Necessarily Gospel

On this point, it is interesting to us that such a high degree of confidence is placed in population modelling, far more so than with other branches of forecasting. One thing the Covid-19 experience has taught us is that human beings are simply not very good at estimating how an exponentially replicating pathogen will develop, and surely the same could be true if the pathogen was us.

We know that global shock events can have material unforeseen effects on fertility rates. Figure 5 shows the impact of World War II on the US fertility rate. We doubt it would have been in any forecast model but, quite understandably given the horror that was experienced, Americans took a more joyful attitude to family planning. Could Covid-19 be a similar event? Probably not, in our view. But the lesson remains, population projections are like investment, part art, part science, not an inexorable word on tablets of stone.

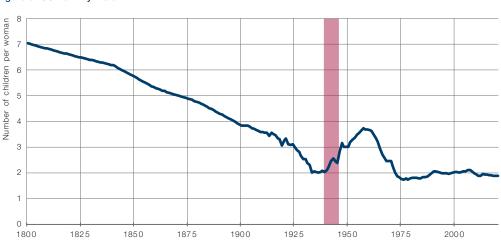


Figure 5. US Fertility Rate

"

One thing the Covid-19 experience has taught us is that human beings are simply not very good at estimating how an exponentially replicating pathogen will develop, and surely the same could be true if the pathogen was us.

Source: United Nations; as of 31 December 2020. World War II shaded red.

The UN is currently projecting annual population growth to fall from about 1.1% (trailing 10-year growth rate as at 2020) to 0.1% by the end of the century. But what if population growth stayed constant? Consider this thought experiment. Excluding mountains and desert, Planet Earth contains 25 million square miles of solid ground. The world's population is 7.8 billion. So that means that, divided totally equitably, every man, woman and child could take home the equivalent of 31 tennis courts in land area. If we maintain our current population growth, staying at the historic levels shown in Figure 1, that would mean we'd all get just over 17 tennis courts in 2100.

How much land does a man need? Again, we're not sure. And of course, the real estate dedicated to the infrastructure, agriculture and manufacturing capacity that sustains a modern man is going to be significant. Even so, instinctively, 17 tennis courts doesn't feel that pinched, particularly if technological advances are made such that infrastructure becomes more space efficient. A lot of people assume that population growth must slow because we are approaching the limits of what the earth can physically sustain. We think this is unlikely to be true. Instead, the projections are based off assumptions that fertility rates in developing markets will converge with those of developed, which will themselves remain static. That's very likely a good assumption, but it is just that, an assumption.

Conclusion

Depending on who you ask, you'll be told that the reason for muted inflation has to do with either debt, demographics, inequality, technology, globalisation or oligopolisation. Our contention is that these other drivers are simply of far greater import to inflationary dynamics over a realistic investment timeframe.

Across the three months to end May 2020, the Federal Reserve put USD2.6 trillion of liquidity into the US economy. That's 13 points of GDP in a quarter. Will this monetary fire be backed up with persistent fiscal expansion even after Covid-19 has died down? It's an important debate and, in our view, a better one to be having than a demographic argument. The effect of demographics is simply felt far slower. To be fair, in our experience, even proponents of 'demographics is destiny' admit that there are policy choices that could create inflation in any demographic environment.

Our base case is that we will enter a period of higher and more volatile inflation than that which was experienced in the last few decades, driven by sustained fiscal policy facilitated by central banks. Now that could well be wrong, but if it is we don't think it will be because of demographics. Drawing a multi-decade chart showing labour force growth and inflation moving in roughly the same way misses the point. Real investors don't get 50 years to prove their point. Right but really, really early equals wrong.

Real investors don't get 50 years to prove their point. Right but really, really early equals wrong.⁹⁹

Authors

Henry Neville

Analyst, Man Group



Henry Neville has been at Man Group since the beginning of 2016. Previously, he was an equity analyst at Walter Scott & Partners, a subsidiary of BNY Mellon, and a graduate analyst at Hoares Bank. He studied History at St. Andrew's University and is a CFA charterholder.

Ben Funnell

Portfolio Manager, Man Group



Ben Funnell is the joint lead Portfolio Manager within Man Group's multi-asset offering. Previously, he was a lead portfolio manager and chief equity strategist at Man GLG. Prior to joining Man GLG in 2005, he spent 11 years at Morgan Stanley, the last nine of those years on the European Equity Strategy team, which he co-headed

in his final three years at the firm. He was educated in modern languages at Durham University, UK.

Teun Draaisma

Portfolio Manager, Man Group



Teun Draaisma is the joint lead Portfolio Manager within Man Group's multi-asset offering. He joined Man Group in May 2018 from BlackRock, where he was global equity strategist since 2012, focusing on portfolio management and asset allocation. Prior to this, he was European equity strategist at Morgan Stanley from

1997 to 2010, where he ran the European Equity Strategy team. He has also been a portfolio manager at TT International. Teun holds a master's degree in Econometrics from Erasmus University Rotterdam

Important Information

This information is communicated and/or distributed by the relevant Man entity identified below (collectively the 'Company') subject to the following conditions and restriction in their respective jurisdictions.

Opinions expressed are those of the author and may not be shared by all personnel of Man Group plc ('Man'). These opinions are subject to change without notice, are for information purposes only and do not constitute an offer or invitation to make an investment in any financial instrument or in any product to which the Company and/or its affiliates provides investment advisory or any other financial services. Any organisations, financial instrument or products described in this material are mentioned for reference purposes only which should not be considered a recommendation for their purchase or sale. Neither the Company nor the authors shall be liable to any person for any action taken on the basis of the information provided. Some statements contained in this material concerning goals, strategies, outlook or other non-historical matters may be forward-looking statements and are based on current indicators and expectations. These forward-looking statements. These forward-looking statements are subject to risks and uncertainties that may cause actual results to differ materially from those contained in the statements. The Company and/or its affiliates may or may not have a position in any financial instrument mentioned and may or may not be actively trading in any such securities. This material is proprietary information of the Company and its affiliates and may not be reproduced or otherwise disseminated in whole or in part without prior written consent from the Company. The Company believes the content to be accurate. However accuracy is not warranted or guaranteed. The Company does not assume any liability in the case of incorrectly reported or incomplete information. Unless stated otherwise all information is provided by the Company. Past performance is not indicative of future results.

Unless stated otherwise this information is communicated by the relevant entity listed below.

Australia: To the extent this material is distributed in Australia it is communicated by Man Investments Australia Limited ABN 47 002 747 480 AFSL 240581, which is regulated by the Australian Securities & Investments Commission (ASIC). This information has been prepared without taking into account anyone's objectives, financial situation or needs.

Austria/Germany/Liechtenstein: To the extent this material is distributed in Austria, Germany and/or Liechtenstein it is communicated by Man (Europe) AG, which is authorised and regulated by the Liechtenstein Financial Market Authority (FMA). Man (Europe) AG is registered in the Principality of Liechtenstein no. FL-0002.420.371-2. Man (Europe) AG is an associated participant in the investor compensation scheme, which is operated by the Deposit Guarantee and Investor Compensation Foundation PCC (FL-0002.039.614-1) and corresponds with EU law. Further information is available on the Foundation's website under www.eas-liechtenstein.li. This material is of a promotional nature.

European Economic Area: Unless indicated otherwise this material is communicated in the European Economic Area by Man Asset Management (Ireland) Limited ('MAMIL') which is registered in Ireland under company number 250493 and has its registered office at 70 Sir John Rogerson's Quay, Grand Canal Dock, Dublin 2, Ireland. MAMIL is authorised and regulated by the Central Bank of Ireland under number C22513.

Hong Kong: To the extent this material is distributed in Hong Kong, this material is communicated by Man Investments (Hong Kong) Limited and has not been reviewed by the Securities and Futures Commission in Hong Kong. This material can only be communicated to intermediaries, and professional clients who are within one of the professional investor exemptions contained in the Securities and Futures Ordinance and must not be relied upon by any other person(s).

Switzerland: To the extent this material is distributed in Switzerland, this material is communicated by Man Investments AG, which is regulated by the Swiss Financial Market Authority FINMA.

United Kingdom: Unless indicated otherwise this material is communicated in the United Kingdom by Man Solutions Limited ('MSL') which is an investment company as defined in section 833 of the Companies Act 2006. MSL is registered in England and Wales under number 3385362 and has its registered office at Riverbank House, 2 Swan Lane, London, EC4R 3AD, United Kingdom. MSL is authorised and regulated by the UK Financial Conduct Authority (the 'FCA') under number 185637.

United States: To the extent this material is distributed in the United States, it is communicated and distributed by Man Investments, Inc. ('Man Investments'). Man Investments is registered as a broker-dealer with the SEC and is a member of the Financial Industry Regulatory Authority ('FINRA'). Man Investments is also a member of the Securities Investor Protection Corporation ('SIPC'). Man Investments is a wholly owned subsidiary of Man Group plc. The registration and memberships described above in no way imply a certain level of skill or expertise or that the SEC, FINRA or the SIPC have endorsed Man Investments. Man Investments, 452 Fifth Avenue, 27th fl., New York, NY 10018.

This material is proprietary information and may not be reproduced or otherwise disseminated in whole or in part without prior written consent. Any data services and information available from public sources used in the creation of this material are believed to be reliable. However accuracy is not warranted or guaranteed. @Man 2021.

MKT000270-006//ST/GL/W